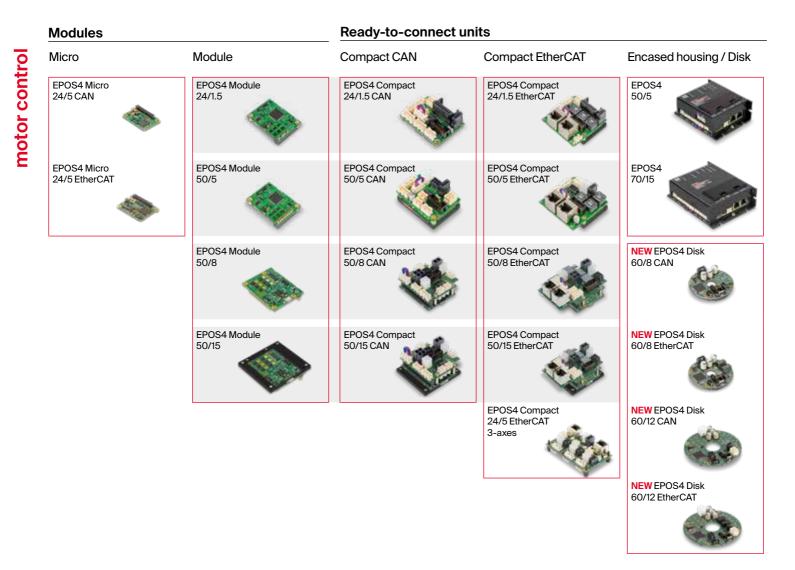
EPOS4 Positioning Controllers Overview



maxon EPOS4 products are small, completely digital, intelligent positioning controllers. Their high power density provides high flexibility for use with brushed DC and brushless EC (BLDC) motors up to approx. 1050 W with various feedback options such as Hall sensors, incremental encoders and absolute encoders, in a variety of drive applications.

Modules

Robotic, analysis and handing systems require compact integration of a large number of energy-efficient drives, combined with highly dynamic controllers and a linked bus system. With the established EPOS4 Module and Micro, modular multi-axis systems can be set up using CANopen or EtherCAT, without needing high investment in development.

Ready-to-connect units

For prototypes and small batches, the large variety of ready-to-connect controllers, available in various power classes and designs, provide attractive, economical options for using EPOS4 products in your application.

EPOS Studio

The EPOS Studio software, which is available free of charge, includes intuitive tools and

wizards that make commissioning easy. It provides a basic overview of the EPOS4 functions and a command option. Analysis tools such as the Data Recorder or Command Analyzer supplement the features in EPOS Studio.

CANopen / EtherCAT

As a standardized motion control slave, EPOS4 can easily be integrated into the system manager tools and motion libraries of various PLC manufacturers. The data exchange and command functions make use of the CiA® 402 protocol (Device Profile for Drives and Motion Control).

Cyclic Synchronuous Position (CSP)

The master executes the path planning and sends the target position cyclically and synchronously to the EPOS4 via the network. The position control loop runs on the EPOS4. The EPOS4 sends the measured actual position, speed and current values to the master.

Cyclic Synchronuous Velocity (CSV)

The master executes the path planning and sends the target speed cyclically and synchronously to the EPOS4 via the network. The speed control loop runs on the EPOS4. The EPOS4 sends the measured actual position, speed and current values to the master. The CSV mode is commonly used if a PI position control loop is closed via the master.

Cyclic Synchronuous Torque (CST)

The master executes the path planning and sends the target torque cyclically and synchronously to the EPOS4 via the network. The torque (current) control loop runs on the EPOS4. The EPOS4 sends the measured actual position, speed and current values to the master. The CST mode is commonly used if a PID position control loop is closed via the master.

Point-to-point

The "Profile Position Mode" moves the position of the motor axis from point A to point B. Positioning is in relation to the axis Home position (absolute) or the actual axis position (relative).

Position and velocity control with feed forward

The combination of feedback and feed forward control provides ideal motion behavior. Feed forward control reduces control error. EPOS4 supports feed forward acceleration and speed control.



Speed control

In the Profile Velocity Mode, the motor axis is moved with a defined set speed. The motor axis keeps the speed constant until a new speed set value is given.

Homing

The Homing Mode is used for referencing to a specific mechanical position. There is a wide variety of methods available.

Feedback options and dual loop

Two different encoder signals can be evaluated simultaneously. This allows dual-loop control, which can be tuned automatically to compensate for mechanical backlash and elasticity. A wide range of sensors is permitted: digital incremental encoders, analog incremental encoders (sin/cos), and SSI absolute encoders.

Protection

The positioning controller has protective circuits against overcurrent, excess temperature, under- and overvoltage, voltage transients, shortcircuits in the motor cable, and against feedback signal loss. An adjustable current limitation protects the motor and load.

Safe Torque Off (STO)

With this safety feature based on IEC61800-5-2 (not certified), the drive can be brought to a safe state at any time from two independent digital inputs. The supply of torque-generating power is interrupted.

The state can be monitored via an additional digital output. The inputs and outputs are optically isolated.

Capture Inputs (Touch Probe)

The digital inputs can be configured so that the actual position value is stored whenever a positive or negative edge occurs at an input.

Trigger Output (Position Compare)

The digital outputs can be configured to that a digital signal is sent at a selectable position value (on request).

Control of Holding Brakes

Control of holding brakes can be integrated in the device status management. The delay times can be individually configured for switching on and off.

Supplementary information for technical data page 509–515.

Operating modes/Control

Cyclic Synchronous Position (CSP) Cyclic Synchronous Velocity (CSV) Cyclic Synchronous Torque (CST) Profile Position, Profile Velocity and Homing Mode

Speed and Acceleration Feed Forward Sinusoidal or Block Commutation for EC motors

Alternative set value input via analog commands

Dual-loop Position and Speed Control

Communication/Configuration Communication via CANopen and/or USB

2.0/3.0 and/or RS232

EtherCAT (CoE)

USB to CAN and RS232 to CAN gateway Inputs/Outputs

STO (Safe Torque Off) inputs and outputs, optically isolated, not certified

Free digital inputs, configurable e.g. for limit/ reference switches

Free digital outputs, configurable e.g. for brake Free analog inputs, configurable

Free analog ouputs, configurable

Available software

EPOS Studio

Windows DLL (32-/64-bit) with programming examples

Linux shared object library (X86 32-/64bit, ARMv6/v7/v8 32-bit, ARMv8 64-bit for Raspberry Pi and BeagleBone) with programming examples Firmware

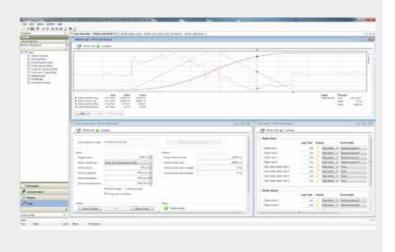
Available documentation

Feature Chart Hardware Reference Firmware Specification Communication Guide Application Notes


EPOS4 performance characteristics

- Maximum power density.
- Convincing control performance even with highly dynamic motors.
- Comprehensive feedback options.
- Diverse I/O connection options for peripherals.
- Uncompromising protective features for controller and drive.
- Configuration and communication via CANopen (CiA 301, 402, 305), RS232, USB, or EtherCAT. IEC 61158 type 12 EtherCAT slave: CoE (CAN application layer over EtherCAT) compliant with IEC 61800-7 profile type 1 (CiA 402). Easy integration into existing EtherCAT systems. Can be connected to a network of other EtherCAT units.
- Easy commissioning via EPOS studio GUI and intuitive tools.
- Libraries and programming examples for efficient integration in a wide variety of systems.
- All software components are freely available at any time.
- Full documentation and outstanding support.

The complete package for your motion control solution with added value.



EPOS4 Positioning Controllers Overview



Accessories EPOS4 Module & Micro (n	ot inclu	ude	d in deli	ve	ery)																	
403968 USB Type A - micro B Cable												z		F	✓	ß	\checkmark	5	✓	8	✓	ß
536997 EPOS4 CB 24/1.5 CAN												S		Ş	~	F.		20		20		5
620048 EPOS4 CB 24/1.5 EtherCAT												/5		her	✓	22		ē		le 5		ε
534133 EPOS4 CB 50/5 CAN												638328 Micro 24/5 CAN		654731 Micro 24/5 EtherCAT		536630 Module 24/1.5	\checkmark	Module 50/5		504384 Module 50/8		504383 Module 50/15
620044 EPOS4 CB 50/5 EtherCAT												S		4/5		100	✓			Ň		ΝŐ
520884 EPOS4 CB Power CAN												Ξ		5		0		534130	✓	84	✓	ŝ
604594 EPOS4 CB Power EtherCAT												28		ic		63		14	✓	43	✓	138
581245 EPOS4 EtherCAT Card												83		Σ	✓ (a)	536	✓ (a)	53	✓ (a)	50	✓ (a)	20
638677 EPOS4 EB Micro											✓	63	~	231	(- <i>1</i>	4	(-)		(-)		(-)	
659508 EPOS4 MB Micro EtherCAT 3-a	xes												\checkmark	54								
590738 EPOS4 Module SMT socket 2 x		es												ø	✓		~					
677324 EPOS4 Micro SMT socket 2 x 4											\checkmark		\checkmark									
(a) with matching motherboard	0 00.01	-																				
Accessories EPOS4 Compact & Encase	ed hou	sin	a (not in	cl	uded ir	۱d	eliver	V)														
520858 CAN-CAN Cable							√			F,	✓	z		Ŀ,	\checkmark	z		Ŀ	✓	5	✓	5
520857 CAN-COM Cable		axe	√ (T)		Š	✓	CAI		õ	✓	S		Š	✓	S		Ğ	✓	20	✓	5
275934 Encoder Cable		θ.	v u	0	✓ .	EtherCAT	~	/5	✓	her	✓	/8	~	her	~	15	~	her	~	17 5	✓	5 7
520859 EPOS4 Connector Set		AT	√ ¥	Ŧ	✓	Ш	\checkmark	50	✓	Щ	\checkmark	50	\checkmark	Ш	✓	20	\checkmark	Ш	✓	304	✓	38
581245 EPOS4 EtherCAT Card		Compact 24/5 EtherCAT 3-axes		3		628092 Compact 24/1.5		541718 Compact 50/5 CAN		628094 Compact 50/5 EtherCAT		520885 Compact 50/8 CAN		605298 Compact 50/8 EtherCAT		520886 Compact 50/15 CAN		Compact 50/15 EtherCAT	✓	546047 50/5	✓	594385 70/15
691408 EPOS4 MB 3-axes Conn. Set	\checkmark	ţ		ba		24		np		t 5(ğ		t 5(pa		50		~		Ŋ
422827 Ethernet Cable	\checkmark	ш Q		Ę	✓	ŭ		Š	~	ac		Š	~	ac		Eo	~	act	~		✓	
275878 Hall Sensor Cable	\checkmark	24/	Ċ	ڏ		ba	\checkmark	8	\checkmark	Ē	\checkmark	22	~	Ĕ	~	000	\checkmark	np	✓		\checkmark	
275851 Motor Cable	1	ct		-		E O	~	5	~	ပိ	✓ ✓	88	1	ပိ	~	88	1	2 C	~		✓	
520851 Motor Cable High Current		ba		è		0		54:		94		520		98	\checkmark	20	\checkmark	6			\checkmark	
275829 Power Cable	✓ (b)	on	Ľ	ò		60				80	✓ (b)	-	✓ (b)	52	✓ (b)	Q	✓ (b)	5299	~		✓ (b)	
520850 Power Cable High Current	√ (C)	0				328				62	√ (C)		(.⊃) ✓ (C)	8	√ (C)		√ (C)	60			√ (c)	
520856 RS232-COM Cable		51	~			•	✓				√ (°)				√ (C)		(0)	-	✓		√ (°,	
520852 Sensor Cable 5 x 2core	\checkmark	684519	\checkmark		✓		\checkmark		\checkmark		✓		\checkmark		✓		\checkmark		✓		\checkmark	
520854 Signal Cable 7core	\checkmark		1		✓		✓		~		✓		✓		✓		\checkmark		✓		✓	
520853 Signal Cable 8core	\checkmark		\checkmark		✓		\checkmark		\checkmark		\checkmark		\checkmark		\checkmark		\checkmark		\checkmark		\checkmark	
520860 STO Idle Connector X9			✓ (i)		✓ (i)		✓ (i)		✓ (i)		✓ (i)		✓ (i)		✓ (i)		✓ (i)		✓ (i)		✓ (i)	
403968 USB Type A - micro B Cable	\checkmark		√		√		√		✓		✓		√		√		√		√		✓	
(b) optional for separate logic supply (c)		ato	rv for sur	י מכ	lv of po	we	er stad	е	(i) inclu	de	d Ad	lditi	onal ad	cce	ssorie	s fr	om pa	ae (529			
(b) optional for separate logic supply (c) mandatory for supply of power stage (i) included Additional accessories from page 529 Accessories EPOS4 Disk (not included in delivery)																						
710928 Brake Cable			,								✓	z	\checkmark	Е	\checkmark	z	\checkmark	O	✓	Е	✓	0
710931 CAN-CAN Cable											✓	CAN		688772 Disk 60/8 EtherCAT	\checkmark	CAN	\checkmark	2 CAN SSC		688777 Disk 60/12 EtherCAT		erCAT SSC
710932 CAN-COM Cable											✓	8		her	✓	ы	~	Z		her		A
696285 Encoder Cable											\checkmark	60/8	\checkmark	Ш	\checkmark	60/12	\checkmark	0	\checkmark	Ш	\checkmark	Q
710926 EPOS4 Disk Connector Set											✓	688770 Disk	~	8/0	✓	š	~	12	✓	/12	✓	the
710934 EtherCAT-COM Cable												0	~	õ		5 Disk		709859 Disk 60/1	✓	60	✓	2 E
710933 EtherCAT-EtherCAT Cable												1	✓	Dist		75		isk	✓	isk	✓	709862 Disk 60/12 Eth
275878 Hall Sensor Cable												88		2	\checkmark	688775	\checkmark	0	✓	2	✓	k 6
696284 Hall Sensor Cable											✓	9	✓	377	✓	ö	1	85	✓	11	✓	Dis
710930 Motor Cable High Current														80	✓		\checkmark	60	✓	88	\checkmark	32
696283 Power & Motor Cable											✓		~	-						9		86
710929 Power Cable High Current															~		\checkmark		~		✓	Ő2
696286 Sensor Cable 3x2core											✓		~		✓		√ -		✓ ✓		✓	
520852 Sensor Cable 5x2core															✓		\checkmark		✓		√ 	
696288 Signal Cable 7core											✓		~		✓		· ✓		· ✓		√	
696287 Signal Cable 8core											√		· √		· ✓		✓		· √		√	
606280 USB Type A Miere Look Coble																						

∨

↓

1

motor control


696289 USB Type A - Micro-Lock Cable

~

~

~

EPOS4 Positioning Controllers Data





EPOS4 Compact 50/8 EtherCAT

Ready-to-install compact solution, designed for use with brushed DC motors with encoders or brushless EC motors with Hall sensors and encoders up to 400/1500 Watt.



EPOS4 Compact 50/15 CAN

Ready-to-install compact solution, designed for use with brushed DC motors with encoders or brushless EC motors with Hall sensors and encoders up to 750/1500 Watt.

Controller version		
	EtherCAT Slave	CANopen Slave
Electrical data		
Operating voltage V _{cc}	10 - 50 VDC	10 - 50 VDC
Logic supply voltage V_c (optional)	10 - 50 VDC	10 - 50 VDC
Max. output voltage	$0.9 \times V_{CC}$	0.9 x V _{cc}
Max. output current I _{max}	30 A (<5 s)	30 A (<60 s)
Continuous output current I _{cont}	8 A	15 A
Switching frequency of power stage	50 kHz	50 kHz
Sampling rate of PI current controller	25 kHz (40 µs)	25 kHz (40 μs)
Sampling rate of PI speed controller	2.5 kHz (400 μs)	2.5 kHz (400 μs)
Sampling rate of PID position controller	2.5 kHz (400 μs)	2.5 kHz (400 μs)
Max. speed (1 pole pair)	50 000 rpm (sinusoidal), 100 000 rpm (block)	50 000 rpm (sinusoidal), 100 000 rpm (block)
Built-in motor choke per phase	2.2 μΗ / 15 Α	2.2 μΗ / 15 Α
Inputs		
Hall sensor signals	H1, H2, H3	H1, H2, H3
Encoder signals	A, A B, B I, I\ (max. 6.25 MHz)	A, A B, B I, I\ (max. 6.25 MHz)
Sensor signals	A, A B, B I, I Clock, Clock Data, Data\	A, A B, B I, I Clock, Clock Data, Data\
Digital inputs	4 (level switchable: logic/PLC)	4 (level switchable: logic/PLC)
Digital inputs "High-speed"	4, differential	4, differential
Analog inputs	2 (12-bit resolution, -10+10 V)	2 (12-bit resolution, -10+10 V)
CAN ID / DEV ID	configurable with DIP switch 15	configurable with DIP switch 15
Outputs		
Digital outputs	2	2
Digital outputs "High-speed"	1, differential	1, differential
Analog outputs	2 (12-bit resolution, -4+4 V, max. 1 mA)	2 (12-bit resolution, -4+4 V, max. 1 mA)
Encoder voltage output	+5 VDC, max. 70 mA	+5 VDC, max. 70 mA
Hall sensor voltage output	+5 VDC, max. 30 mA	+5 VDC, max. 30 mA
Auxiliary voltage output	+5 VDC, max. 150 mA	+5 VDC, max. 150 mA
Interfaces		
RS232	_	RxD; TxD (max. 115 200 bit/s)
CAN	_	high; low (max. 1 Mbit/s)
USB 2.0/3.0	Data+; Data- (Full Speed)	Data+; Data- (Full Speed)
EtherCAT	100 Mbit/s (Full Duplex)	-
Indicator		
LED green = READY, red= ERROR	Green LED, red LED	Green LED, red LED
Environmental conditions		
Temperatrue – Operation	-30+45°C	-30+25°C
Temperature – Extended Range	+45+77°C; Derating: -0.250 A/°C	+25+77°C; Derating: -0.288 A/°C
Temperature – Storage	-40+85°C	-40+85°C
Humidity (condensation not permitted)	590%	590%
Mechanical data		
Weight	approx. 100 g	approx. 126 g
Dimensions (L x W x H)	59.5 x 79.5 x 35.7 mm	59.5 x 65.5 x 35.1 mm
Mounting	M2.5 screws	M3 screws
Part numbers		
	605298 EPOS4 Compact 50/8 EtherCAT	520886 EPOS4 Compact 50/15 CAN
Accessories		
	235811 DSR 70/30 Shunt regulator	235811 DSR 70/30 Shunt regulator
	Order accessories separately, see page 529	Order accessories separately, see page 529